## 2015-2016 Budget Information

# Red Oak Community School

Terry Schmidt Shirley Maxwell

April 13, 2015

"Red Oak School District's General Operating
Fund Budget is Substantially Influenced in
Terms of Total Budget Authorization and
Funding Components by Iowa Statutes."

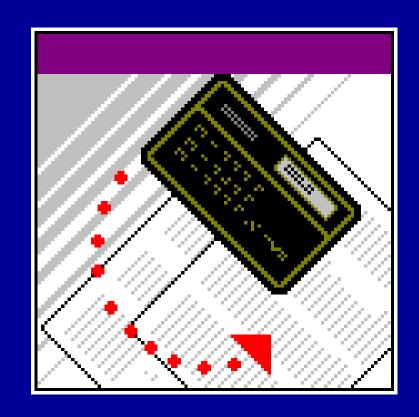


### **Maximum Authorized Budget**

The Red Oak School District's Maximum
Authorized Budget for General Fund
Expenditures, Also Known as
Total Spending Authority ("TSA")
is Calculated as Follows:

### **Combined District Cost (CDC)**

- Formula Driven
- Weighted Enrollment x
   District Cost Per Pupil
   as Determined by State
- Aid & Levy WorksheetCalculates Formula



### **Total Spending Authority**

- Limits \$\$\$ School District Can Spend
- Represents Legal or Statutory Budget Limit
- Unused TSA Carries Over to Next Year as Unspent Balance
- Overspending TSA is Violation of Statutory Authority
- Unspent Balance is not Cash
- Unspent Balance = Unused TSA

## ENROLLMENT



### Miscellaneous Income



- From Federal, State & Local Sources
- Many Sources are Restricted Purpose Funds
- Varies According to Sources & Levels of Funding
- Everything excluding Prop Tax,
   State Aid, At Risk, Teacher
   Quality, Teacher Salary
   Supplemental, Early
   Intervention

### **Examples of Miscellaneous Income**

- Non-CDC General Fund Revenue
- Federal Monies
- TransportationReimbursement
- State Grants
- Interest
- ONLY FOR 2015-16
   YEAR- Teacher Leadership
   Compensation \$350,000

- ISCAP Investment Surplus
- SBRC Additional Allowable Growth
- Student Fees
- Rental
- Open Enrollment & Tuition

### **Board Directed Programs & Levies**

#### **General Fund**

5 Year Instructional Support Program

Cash Reserve Levy

#### **Special Revenue Funds**

- 33¢ Physical Plant & Equipment Levy
- Management Levy



### Property Tax Levy for the 2015-2016 Budget General Fund Levy

Source	Amount	Rate	%Total	Control
Formula Taxes	\$3,326,142	9.460522198	60.07%	State
Instruc. Support	\$155,296	0.442028213	2.80%	Board
Ed. Improvement	\$0	0	0.00%	Voter
Dropout	\$357,769	1.018339119	6.46%	Board
Cash Reserve				
Spec. Ed. & SBRC	\$0	0		
Other Levy	\$0	0		
Subt. CRL	\$0	0	0.00%	Board
Total Gen. Fund	\$3,839,207	\$10.9208900	69.33%	

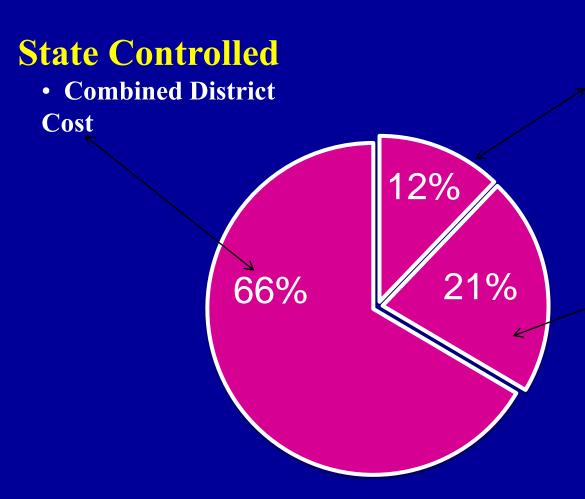
# FY 2015-2016 PROPERTY TAX

SOURCE	AMOUNT	RATE	% TOTAL	CONTROL
General Fund	\$3,683,911	10.48573	66.5284	Formula
Instructional Support	\$155,296	.43516	2.8045	Board
Management	\$400,000	1.13854	7.2237	Board
Regular PPEL	\$117,767	.33000	2.1268	Board
Voted PPEL	\$426,909	1.19626	7.7096	Voter
<b>Current Debt</b>	\$753,465	2.11132	13.6070	Voter
GRAND TOTAL	\$5,537,348	15.69701		

## **Total Spending Authority**

	Combined District Cost	\$10,167,912
+/-	Prior Year's Unspent Balance	\$1,379,895
+	Allowance for Construction-SBRC	\$0
+	Instructional Support	\$597,005
+	Ed. Improvement Authority	\$0
+	Preschool Foundation Aid	\$168,699
+	Miscellaneous Income	\$1,871,896
	Total Spending Authority	\$14,185,407

## FY 2015-2016 Total Tax Levy



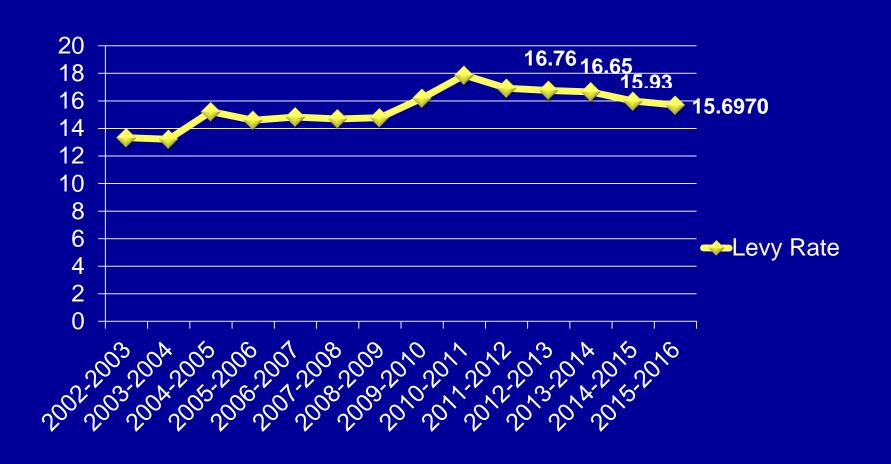
#### **Board Controlled**

- Cash Reserve Levy
- Regular PPEL
- Instructional Support
- Management Levy

#### **Voter Controlled**

- Voter approvedPPEL Levy
- Debt Service

### LEVY RATE HISTORY



### MOTION NEEDED

Motion to approve the 2015-2016 Budget as presented:

Instruction: \$10,797,960

Support Services: \$ 5,409,620

Noninstructional Programs: \$ 807,210

Total Other Expenditures: \$ 1,493,247

Grand Total: \$18,508,037

2015-2016 Property Tax Rate = \$15.69701